aLora

aLora

Alora is an exploration of timeless elegance and luxury.

Each collection embodies classical forms embodied by modern designs, refined finishes and superior materials. Timeless Alora chandeliers, pendants and sconces bring exquisite illumination that complement and complete designer spaces.

the alora collection...



Meet Our Makers

For the first time ever, meet the designers joining us for our 2021 Alora Lighting Collection. We at Alora could not be more proud to be collaborating with esteemed designers in our community to make pieces that truly stand out in a crowd. This year's collection features new designs from our first guest designers Alan Peppin and Charles Pavarini III, and our in-house Lead Designer, Ryan Pauly. Be sure to look for our designers' signatures on their designs throughout this catalog.



Ryan Pauly

Ryan Pauly is the Alora Lighting in-house designer and lead product developer for the brand. Ryan is an interdisciplinary designer with vast experience and knowledge in the modern lighting realm. In 2020, Ryan's design for Kuzco Lighting was awarded a Red Dot for Product Design of the Year. His passion is to create visionary lighting that sparks innovation wherever it is installed.



Charles Pavarini III

As grandson of Charles Pavarini, Sr., Charles Pavarini III has reinterpreted the legacy of the Pavarini Construction Company, known for creating historic NYC landmarks. Pavarini's design style has evolved into a highly poetic blend of traditional and contemporary design elements, always dramatically executed, given Pavarini's keen sense of color, style, and use of lighting as a 'design tool'. Through the years, Pavarini has accumulated 33 industry awards, but one single project reaped more awards than any other: For Lucas Place Lofts, Kansas City, MO, he won four awards, including the coveted LUMEN Award for the Falling Sticks fixture.



Alan Pepin is a designer of bestselling lighting and home furnishings. He founded Red Dog Run Design in 2005, with the goal of offering captivating design to the best brands in retail. His method of design storytelling includes in-depth trend reporting, insightful merchandising and engaging product illustration. He is an advocate for creative thinking, a fine artist, and a dog person.

6 | aloralighting.com | 7

Visual Index

Akoya Page 20-21



Altero

Page 136-139






Amor

Page 140-141



Aryas Page 18-19





Calista

Page 134-135





Capsula Page 144-147



Carlisle











Celeste Page 48-49



Coast Page 148-155











Delphine Page 54-55







Douglas Page 78-79





Duo Page 156-157





Flora Page 34-37







Flute Page 80-89









Glacia

Page 158-163













Globo Page 164-171











Harmony Page 108-109





Hera













Hexa

Page 172-179















Honour

Page 52-53





Kensington Page 74-77



















Kimpton

Page 72-73



Lancaster













Lattice

Page 102-103





Manor

Page 104-107













Marcel

Page 56-61















Marni

Page 44-47















Necto

Page 180-185











Oviatt

Page 50-51



Parducci

Page 70-71





Peabody Page 68-69



Revolve Page 110-123

















Revolve II

Page 124-127









Rocco Page 186-187





Rowland Page 28-33













Salita

Page 90-101











Sutter

Page 66-67



Tagliato Page 188-197



Valise

Page 198-201



Valise Picture

Page 202-203



Velo

Page 204-209



Metals







Brushed Brass



Brushed Platinum



Blackened Steel



Classic Black



Chrome



GF Gold Foil



GS Gold Shimmer



Matte Black



Natural Brass



PC Polished Chrome




PN Polished Nickel



RG Relic Gold



TG Titanium Gold



SG Satin Gold



SS Silver Shimmer



UB Urban Bronze



VB Vintage Brass

Leather





CL Cognac Leather

TL Tuxedo Leather

Haute couture jewellery has always been made to wow and inspire. Aryas was born as the lighting counterpart to designer necklaces. With three ribbons of illumination that layer and glow on a Vintage Brass frame, the Aryas has just the right amount of bling. The three necklace-like illuminations can be slightly adjusted up or down the frame to suit your style. Just like your favorite statement piece of jewelry, the Aryas is a conversation starter that is sure to wow guests. As they say, lighting is the jewelry of design.







LP317448

Dimensions: 48"L x 1-3/4" W x 14-1/4" H Lamping: LED, 38W, 1520 Lumens Delivered Colour Temperature | CRI: 3000K | 90 **Dimmable:** Yes, ELV or TRIAC Dimmer Wire | Rod: 144" | 3 x 12" + 1 x 6" + 1 x 4" Sloped Ceiling Adaptable: Yes, Up to 45°

LP317448VB

Minimum Height: 18"

Canopy Dimensions: 15" L x 4-3/4" W x 1-1/4" H

LP317460

Dimensions: 60" L x 1-3/4" W x 14-1/4" H Lamping: LED, 45W, 1800 Lumens Delivered Colour Temperature | CRI: 3000K | 90 **Dimmable:** Yes, ELV or TRIAC Dimmer

Finish Options:

Vintage Brass

Wire | Rod: 144" Wire

Sloped Ceiling Adaptable: Yes, Up to 45°

Minimum Height: 18"

Canopy Dimensions: 15" L x 4-3/4" W x 1-1/4" H



Akoya

Inspired by the luxe pearls discovered by the sea, the Akoya Collection is an instant classic. With unlimited amounts of configurations, this collection is perfect for any space in need of an awe-inspiring statement piece. Beads of illumination twirl in any way you prefer on a subtle Polished Chrome frame. It will be the jewelry of any space.









Customizable Installation

CH321506

Dimensions: 79" L x 3-1/4" D

Lamping: LED, 70W, 2625 Lumens Delivered Colour Temperature | CRI: 3000K | 90 Dimmable: Yes; ELV or TRIAC Dimmer

Wire | Rod: 144" Wire

Sloped Ceiling Adaptable: Yes; Cord

Minimum Height: 8"

Canopy Dimensions: 11-7/8" D x 2-1/4" H

CH321506CH

Customizable Installation

CH321508

Dimensions: 98" L x 3-1/4" D

Lamping: LED, 87W, 3300 Lumens Delivered Colour Temperature | CRI: 3000K | 90 **Dimmable:** Yes; ELV or TRIAC Dimmer Wire | Rod: 144" Wire

Sloped Ceiling Adaptable: Yes; Cord

Minimum Height: 8"

Canopy Dimensions: 11-7/8" D x 2-1/4" H





Hera

Named for the Greek goddess and wife of Zeus, the Hera Collection exudes grace and beauty. Elegant and feminine, the Hera Collection uses textured glass shades around a Vintage Brass frame. Available in many configurations, the Hera is sure to stand out in any room.







PD317704VBCR

PD317704

Dimensions: 12-7/8" D x 10-7/8" H Lamping: LED, 9W, 210 Lumens Delivered Colour Temperature | CRI: 3000K | 90 **Dimmable:** Yes; ELV or TRIAC Dimmer Wire | Rod: 144" | 3 x 12" + 1 x 6" + 1 x 4" Sloped Ceiling Adaptable: Yes; Up to 45° Minimum Height: 18"

Canopy Dimensions: 5-3/4" D x 1-1/8" H

Finish Options:



VBCR Vintage Brass with Ribbed Crystal



PD317904VBCR

PD317904

Dimensions: 17-7/8" D x 12-1/4" H Lamping: LED, 11W, 230 Lumens Delivered Colour Temperature | CRI: 3000K | 90 **Dimmable:** Yes; ELV or TRIAC Dimmer Wire | Rod: 144" | 3 x 12" + 1 x 6" + 1 x 4" **Sloped Ceiling Adaptable:** Yes; Up to 45° Minimum Height: 18" Canopy Dimensions: 5-7/8" D x 1-1/8" H





FM317604VBCR



FM317606VBCR

FM317604

Dimensions: 12-1/2" D x 7-1/8" H
Lamping: LED, 8W, 165 Lumens Delivered
Colour Temperature | CRI: 3000K | >90
Dimmable: Yes; ELV or TRIAC Dimmer
Canopy Dimensions: 6" D x 1-1/4" H

FM317606

Dimensions: 15-5/8" D x 9-1/4" H Lamping: LED, 15W, 318 Lumens Delivered Colour Temperature | CRI: 3000K | >90 Dimmable: Yes; ELV or TRIAC Dimmer Canopy Dimensions: 7-3/8" D x 1-1/2" H







WV317802VBCR

WV317510

Dimensions: 9" D Extension: 5-1/4" Lamping: LED, 3W, 50 Lumens Delivered Colour Temperature | CRI: 3000K | >90 Dimmable: Yes; ELV or TRIAC Dimmer Canopy Dimensions: 6" D x 1-1/8" E

WV317802

Dimensions: 9" W x 25-1/2" H
Extension: 6-3/4"
Height from center: 12-3/4"
Lamping: LED, 6W, 120 Lumens Delivered
Colour Temperature | CRI: 3000K | >90
Dimmable: Yes; ELV or TRIAC Dimmer
Mounting Options: Horizontal or Vertical
Canopy Dimensions: 6" D x 1-1/8" E

24 | aloralighting.com | 25







WV317801VBCR

WV317801

Dimensions: 9" W x 11-1/4" H


Extension: 6-3/4"

Height from center: 6-3/4"

Lamping: LED, 3W, 50 Lumens Delivered Colour Temperature | CRI: 3000K | >90 Dimmable: Yes; ELV or TRIAC Dimmer Mounting Options: Up or Down Canopy Dimensions: 6" D x 1-1/8" E

WV317924

Dimensions: 23-1/2" W x 24-3/8" H Extension: 4-5/8" Height from center: 19-7/8"
Lamping: LED, 6W, 165 Lumens Delivered
Colour Temperature | CRI: 3000K | >90
Dimmable: Yes; ELV or TRIAC Dimmer Canopy Dimensions: 6" D x 1-1/8" E



WV317924VBCR

Rowland

The Rowland Collection brings the chic style of Art Deco into the 21st century. With edge-lit acrylic forms raining from a Titanium Gold frame, this collection is the definition of modern meets vintage luxury. Organic geometry defines the classic yet modern style of the Rowland Collection's pieces, with the perfectly placed gems of light up and down throughout the pieces. Rowland is sure to be a statement in any room, the Rowland Collection will take your space to the next level.

Finish Options:










PD318012

Dimensions: 11-3/4" L x 11-3/4" W x 25-3/8" H Lamping: LED, 72W, 4320 Lumens Delivered Colour Temperature | CRI: 3000K | 90 Dimmable: Yes; ELV or TRIAC Dimmer Wire | Rod: 144" | 3 x 12" + 1 x 6" + 1 x 4" Sloped Ceiling Adaptable: Yes; Up to 45°

Minimum Height: 34"

Canopy Dimensions: 7-7/8" L x 7-7/8" W x 1-3/8" H



PD318020TG

PD318020

Dimensions: 19-5/8" L x 19-5/8" W x 41-3/8" H Lamping: LED, 90W, 5400 Lumens Delivered Colour Temperature | CRI: 3000K | 90 Dimmable: Yes; ELV or TRIAC Dimmer Wire | Rod: 144" | 3 x 12" + 1 x 6" + 1 x 4" Sloped Ceiling Adaptable: Yes; Up to 45°

PD318012TG

Minimum Height: 48"

Canopy Dimensions: 11-3/4" L x 11-3/4" W x 1-3/4" H



Rowland



LP318041TG

LP318041

Dimensions: 40-1/8" L x 7-1/8" W x 24" H
Lamping: LED, 172W, 10320 Lumens Delivered
Colour Temperature | CRI: 3000K | 90
Dimmable: Yes; ELV or TRIAC Dimmer
Wire | Rod: 144" | 6 x 12" + 2 x 6" + 2 x 4"
Sloped Ceiling Adaptable: Yes; Up to 45°
Minimum Height: 26"
Canopy Dimensions: 27-1/2" L x 5-7/8" W

FM318012

Dimensions: 11-3/4" L x 11-3/4" W x 14-3/4" H
Lamping: LED, 38W, 2280 Lumens Delivered
Colour Temperature | CRI: 3000K | >90
Dimmable: Yes; ELV or TRIAC Dimmer



FM318012TG



FM318020TG

FM318020

Dimensions: 19-5/8" L x 19-5/8" W x 22-3/4" H Lamping: LED, 48W, 2880 Lumens Delivered Colour Temperature | CRI: 3000K | >90 Dimmable: Yes; ELV or TRIAC Dimmer

30 | aloralighting.com | 31

Rowland



WV318712TG

WV318712

Dimensions: 11-3/4" W x 18" H Extension: 5-1/2" Height from center: 15-1/4" Lamping: LED, 15W, 900 Lumens Delivered
Colour Temperature | CRI: 3000K | >90
Dimmable: Yes; ELV or TRIAC Dimmer Canopy Dimensions: 7-1/8" W x 3-7/8" H x 1-3/8" E

WV318010

Dimensions: 9-1/2" W X 24" H Extension: 8-1/2" Height from center: 12"

Lamping: LED, 54W, 3240 Lumens Delivered Colour Temperature | CRI: 3000K | >90 Dimmable: Yes; ELV or TRIAC Dimmer

Canopy Dimensions: 7-7/8" W X 5-7/8" H x 1-3/8" E



WV318010TG



Flora

As its name implies, Flora is inspired by natural floral formations with a twist of Art Deco Sensibilities. Light Guide leaves twirl around a strong architectural Natural Brass frame. This collection is sure to make waves in any space.







NB Natural Brass

Finish Options:



PD321132

Dimensions: 31" D x 17" H

Lamping: LED, 32W, 480 Lumens Delivered Colour Temperature | CRI: 2700K | 90 Dimmable: Yes; ELV or TRIAC Dimmer Wire | Rod: 144" | 3 x 12" + 1 x 6" + 1 x 4" Sloped Ceiling Adaptable: Yes; Up to 45° Minimum Height: 24"

PD321132NB

Canopy Dimensions: 4-3/4" D x 1-1/2" H







PD321105NB

PD321105

Dimensions: 31" D x 8" H

Lamping: LED, 20W, 300 Lumens Delivered
Colour Temperature | CRI: 2700K | 90
Dimmable: Yes; ELV or TRIAC Dimmer
Wire | Rod: 144" | 3 x 12" + 1 x 6" + 1 x 4"
Sloped Ceiling Adaptable: Yes; Up to 45°

Minimum Height: 24"

Canopy Dimensions: 4-3/4" D x 1 -1/2" H





PD321104NB

WV321101

Dimensions: 7" W x 14-5/8" H

Extension: 3-3/8"

Height from center: 10-3/4"

Lamping: LED, 4W, 340 Lumens Delivered Colour Temperature | CRI: 2700K | >90 Dimmable: Yes; ELV or TRIAC Dimmer Canopy Dimensions: 5-1/8" D x 7/8" E

ADA Compliant:

PD321104

Dimensions: 11" D x 37" H

Lamping: LED, 16W, 240 Lumens Delivered Colour Temperature | CRI: 2700K | 90 Dimmable: Yes; ELV or TRIAC Dimmer Wire | Rod: 144" | 3 x 12" + 1 x 6" + 1 x 4" Sloped Ceiling Adaptable: Yes; Up to 45°

Minimum Height: 24"

Canopy Dimensions: 4-3/4" D x 1-5/8" H

Astrid

Astrid takes all the things that make you nostalgic for midcentury modern vibes and makes them new again. The patented filament LED bars can be twisted to give directional light up or down on all pendants, and sits upon a Vintage Brass or Urban Bronze frame. This collection will take your next design out of this world with its mix of old and new sensibilities.

Finish Options:





Vintage Brass









MP316406UBMS

MP316406

Dimensions: 40-5/8" W x 13-3/4" H **Lamping:** LED, 36W, 3610 Lumens Delivered Colour Temperature | CRI: 2700K | 90 **Dimmable:** Yes; ELV or TRIAC Dimmer Wire | Rod: 144" | 3 x 12" + 1 x 6" Sloped Ceiling Adaptable: Yes, Up to 45°

Minimum Height: 21"

Canopy Dimensions: 5" D x 1-3/4" H





MP316403UBMS

MP316402

Dimensions: 31-3/8" W x 8-1/4" H Lamping: LED, 12W, 1170 Lumens Delivered Colour Temperature | CRI: 2700K | 90 Dimmable: Yes; ELV or TRIAC Dimmer Wire | Rod: 144" | 3 x 12" + 1 x 6"

Sloped Ceiling Adaptable: Yes; Up to 45°

Minimum Height: 16"

Canopy Dimensions: 5" D x 1-3/4" H

MP316403

Dimensions: 31-3/8" W x 13-3/4" H Lamping: LED, 18W, 1755 Lumens Delivered Colour Temperature | CRI: 2700K | 90 **Dimmable:** Yes; ELV or TRIAC Dimmer Wire | Rod: 144" | 3 x 12" + 1 x 6" Sloped Ceiling Adaptable: Yes; Up to 45° Minimum Height: 21"

Canopy Dimensions: 5" D x 1-3/4" H





WV316401

Dimensions: 4-3/4" W x 24-3/8" H **Extension:** 3-1/2" Height from center: 16-1/4" Lamping: LED, 7W, 585 Lumens Delivered Colour Temperature | CRI: 2700K | >90 Dimmable: Yes; ELV or TRIAC Dimmer Mounting Options: Horizontal or Vertical Canopy Dimensions: 4-3/4" D x 1/2" E ADA Compliant

WV316402

Dimensions: 4-3/4" W x 33-1/8" H Extension: 3-3/8" Height from center: 16-1/4" Lamping: LED, 12W, 1170Lumens Delivered Colour Temperature | CRI: 2700K | >90 Dimmable: Yes; ELV or TRIAC Dimmer Mounting Options: Horizontal or Vertical Canopy Dimensions: 4-3/4" D x 1/2" E ADA Compliant





WV316501VBMS

WV316501

Dimensions: 13-3/4" W x 6-7/8" H
Extension: 4-7/8"
Height from center: 4-1/2"
Lamping: LED, 7W, 585 Lumens Delivered
Colour Temperature | CRI: 2700K | >90
Dimmable: Yes; ELV or TRIAC Dimmer
Canopy Dimensions: 5" D x 1/2" E

WV316601UBMS



TL316616

Dimensions: 27-3/8" W x 16-3/8" H

Extension: 4-7/8"


Lamping: LED, 7W, 585 Lumens Delivered Colour Temperature | CRI: 2700K | >90 Switch: Switch In-Line On/Off

Base Dimensions: 5" D x 1/2" E

FL316655

Dimensions: 54-5/8" H x 38-5/8" W
Lamping: LED, 7W, 585 Lumens Delivered
Colour Temperature | CRI: 2700K | >90
Switch: Switch In-Line On/Off
Base Dimensions: 10-1/2" D x 1-1/4" H

TL316616UBMS



FL316655VBMS

42 | aloralighting.com | 43

Marni

Like a gorgeously beaded garment, the Marni Collection adds luxury and interest to any design. Meticulously cut-arcylic shades create glittering beams of illumination throughout the design. Available in Polished Nickel and Natural Brass accompaniments. Table lamp configuration is available in Natural Brass with Natural Linen Shade and Polished Nickel with White Linen Shade.





Natural Brass







MP321218PN

MP321218

Dimensions: 21-1/4" D x 4-1/4" H

Lamping: LED, 76W, 3402 Lumens Delivered Colour Temperature | CRI: 3000K | 90 Dimmable: Yes; ELV or TRIAC Dimmer

Wire: 144"

Sloped Ceiling Adaptable: Yes; Cord

Minimum Height: 6"

Canopy Dimensions: 19-1/2" D x 1-5/8" H



Marri







PD321201

Dimensions: 4-3/8" D x 4-1/4" H Lamping: LED, 5W, 378 Lumens Delivered Lamping: LED, 13W, 1134 Lumens Delivered Colour Temperature | CRI: 3000K | 90 Dimmable: Yes; ELV or TRIAC Dimmer Wire: 144"

PD321201PN

Sloped Ceiling Adaptable: Yes; Cord Minimum Height: 6" **Canopy Dimensions:** 4-3/4" D x 5/8" H

MP321203

Dimensions: 13-7/8" D x 4-1/4" H Colour Temperature | CRI: 3000K | 90 Dimmable: Yes; ELV or TRIAC Dimmer Wire: 144"

Sloped Ceiling Adaptable: Yes; Cord Minimum Height: 6"

Canopy Dimensions: 9-1/2" D x 1-5/8" H

MP321205

Dimensions: 18-5/8" D x 4-1/4" H Lamping: LED, 21W, 1890 Lumens Delivered Colour Temperature | CRI: 3000K | 90 Dimmable: Yes; ELV or TRIAC Dimmer Wire: 144"

Sloped Ceiling Adaptable: Yes; Cord Minimum Height: 6"

Canopy Dimensions: 14-1/4" D x 1-5/8" H

FM321201PN

WV321201

Dimensions: 5-1/8" W x 8-5/8" H Extension: 5-3/8" Height from center: 6-1/8" Lamping: LED, 5W, 378 Lumens Delivered Colour Temperature | CRI: 3000K | >90 Dimmable: Yes; ELV or TRIAC Dimmer Mounting Options: Up Canopy Dimensions: 5-1/8" D x 7/8" E



FM321201

Dimensions: 4-3/8" D x 5-7/8" H Lamping: LED, 5W, 378 Lumens Delivered Colour Temperature | CRI: 3000K | >90 **Dimmable:** Yes; ELV or TRIAC Dimmer Canopy Dimensions: 4-3/4" D x 5/8" H



WV319201NB

TL321201

Dimensions: 20-1/4" H x 6-1/8" W **Shade Dimensions:** 6-1/8" T X 6-1/8" B x 9-1/4" H Lamping: LED, 10W, 600 Lumens Delivered Colour Temperature | CRI: 3000K | >90 Switch: In-line On/Off Switch Base Dimensions: 4-3/4" D x 7/8" H

Celeste

Inspired by lunar patterns of light, the Celeste Collection by Charles Pavarini III is a nature-inspired marvel. Taking notes from the shape of a crescent-moon, the frame reflects the illumination within, there is a feeling of majesty throughout this collection. Dancing inside the crescent frame are four full-moon-inspired globes of glass that are mystifying and glamourous. Available in two luxe finishes: Vintage Brass and Urban Bronze. .



Finish Options:





VB Vintage Brass






CH351204VB

CH351204

Dimensions: 12-1/2" H x 30" D **Lamping:** 4 x 50W, Halogen, G9 **Wire | Rod:** 144" | 3 x 12" + 1 x 6" + 1 x 4" Sloped Ceiling Adaptable: Yes; Up to 45°

Minimum Height: 20"

Canopy Dimensions: 5" D x 1-3/8" H



Oviatt

Industrial elements meet vintage class in the Oviatt Collection by Charles Pavarini III. With immaculate detailing on everything from the canopy design, chain elements, and interplay between the metal shade and chain is intentionally eye-catching. The industrial metal shade paired with an oversized opal glass globe is the perfect mix of modern and traditional. Available in both Vintage Brass, and Black and Gold mixed-metal finishes.

Finish Options:

BKGD Black and Gold



Vintage Brass



PD351401BKGD

PD351401

Dimensions: 19-3/4" D x 16-1/8" H

Lamping: 1 x 60W, E26 Wire | Chain: 144" | 72"

Sloped Ceiling Adaptable: Yes; Up to 45°

Minimum Height: 24"

Canopy Dimensions: 5-1/8" D x 7/8" H



Honour

Using our own patented LED Filament Technology, the Honour Collection creates gorgeous, thin lines of light, suspended in harmony. Inspired by candlelight, this collection is elevated by candlestick-shaped glass, lit throughout with the warm filament glow that is so nostalgic. This collection's suspended arms are posable to create customized dimension and style.











Dimensions: 12-7/8" L x 7/8" W x 45-3/8" H Lamping: LED, 20W, 1800 Lumens Delivered Colour Temperature | CRI: 2700K | 90 Dimmable: Yes, ELV or TRIAC Dimmer Wire | Rod: 144" | 3 x 12" + 1 x 6" x 1 x 4" Sloped Ceiling Adaptable: Yes; Up to 45° Minimum Height: 52" **Canopy Dimensions:** 4-3/4" D x 1-3/8" H





Natural Brass





PD317005

Dimensions: 12-7/8" L x 7/8" W x 55-7/8" H Lamping: LED, 50W, 4505 Lumens Delivered Colour Temperature | CRI: 2700K | 90 **Dimmable:** Yes, ELV or TRIAC Dimmer Wire | Rod: 144" | 3 x 12" + 1 x 6" + 1 x 4" Sloped Ceiling Adaptable: Yes; Up to 45° Minimum Height: 52"

PD317005UB





Delphine

The Delphine collection melds classical traditions with modern magic. With a timeless birdcage-style lantern frame and our own patented LED Filament Technology within, the Delphine collection is sure to mesmerize. This Collection melds luxury, tradition, and technology into one structure that is truly timeless.

Finish Options:



Urban Bronze



















PD317120NB

PD317122

Dimensions: 16-5/8" D x 21-3/8" H Colour Temperature | CRI: 2700K | 90 Dimmable: Yes; ELV or TRIAC Dimmer Wire | Rod: 144" | 3 x 12" + 1 x 6" + 1 x 4" Sloped Ceiling Adaptable: Yes; Up to 45° Minimum Height: 30" **Canopy Dimensions:** 5-7/8" D x 1-3/8" H

PD317129

Dimensions: 25-1/4" D x 28-3/8" H Lamping: LED, 24W, 2350 Lumens Delivered Lamping: LED, 30W, 2820 Lumens Delivered Lamping: LED, 6W, 585 Lumens Delivered Colour Temperature | CRI: 2700K | 90 Dimmable: Yes; ELV or TRIAC Dimmer Wire | Rod: 144" | 3 x 12" + 1 x 6" + 1 x 4" Sloped Ceiling Adaptable: Yes; Up to 45° Minimum Height: 40" Canopy Dimensions: 5-7/8" D x 1-3/8" H

PD317120

Dimensions: 7-5/8" L x 7-5/8" W x 19-1/8" H Colour Temperature | CRI: 2700K | 90 Dimmable: Yes; ELV or TRIAC Dimmer Wire | Rod: 144" | 3 x 12" + 1 x 6" + 1 x 4" Sloped Ceiling Adaptable: Yes; Up to 45° Minimum Height: 30" **Canopy Dimensions:** 4-3/4" D x 1-1/4" H



Marcel

Designed by fine artist and product designer Alan Peppin, the Marcel Collection takes the silhouette of a classic chandelier to a modern level. With swooping clear glass and minimal metal frame, the Marcel Collection excites without over-complicating great design. Modern and innovative elements, such as glass openings creating more space for light to peek through, curved metal crowns atop glass shades, and essentialist architectural notes, define this collection. Vintage meets everyday modern luxury in this simple yet stunning collection.









PD361014PN



Finish Options:

PN Polished Nickel

MB Matte Black

VB Vintage Brass

PD361018MB

PD361014

Dimensions: 13-3/4" D x 19-1/2" H Lamping: 1 x 60W, E26 Wire | Rod: 144" | 3 x 12" + 1 x 6"

Sloped Ceiling Adaptable: Yes; Up to 45°

Minimum Height: 26"

Canopy Dimensions: 4-5/8" D x 2" H

PD361018

Dimensions: 17-1/2" D x 23" H Lamping: 4 x 60W, E26 Wire | Rod: 144" | 3 x 12" + 1 x 6" Sloped Ceiling Adaptable: Yes; Up to 45°

Minimum Height: 30"

Canopy Dimensions: 4-5/8" D x 2" H





PD361012

Dimensions: 12" D x 9-7/8" H **Lamping:** 1 x 60W, E26 **Wire:** 144"

Sloped Ceiling Adaptable: Yes; Cord Minimum Height: 12-5/8"

Canopy Dimensions: 4-5/8" D x 2" H

PD361006

Dimensions: 5-7/8" D x 12-1/2" H **Lamping:** 1 x 60W, E26 **Wire:** 144"

Sloped Ceiling Adaptable: Yes; Cord Minimum Height: 15-3/8"

Canopy Dimensions: 4-5/8" D x 2-3/4" H



PD361012PN



Dimensions: 15" D x 7-3/8" H

FM361001

Lamping: 1 x 60W, E26



FM361001MB



SF361001PN

SF361001

Dimensions: 5-7/8" D x 13-1/2" H **Lamping:** 1 x 60W, E26



Marcel

WV361001

Dimensions: 5-7/8" W x 12-3/8" H Extension: 8-7/8" Height from center: 8-1/8"
Lamping: 1 x 60W, E26
Canopy Dimensions: 4-5/8" D x 1-1/4



WV361001MB



WV361002VB



WV361002PN

WV361002

Dimensions: 5-1/4" W x 24-3/4" H

Extension: 7-7/8"

Height from center: 13-3/8"

Lamping: 2 x 60W, E26

Mounting Options: Horizontal or Vertical

Canopy Dimensions: 5" D x 1-1/8" E

Lancaster

Designed by fine artist and product designer, Alan Peppin, the Lancaster Collection takes the classic vintage lanterns of 1920s' Paris and elevates it to a modern marvel. The elements of Lancaster and reduced to the most simplistic elements possible, to create a timeless look that is sure to coincide with any design style. The metal frame serves as the direction for the fixture, guiding the glass and shape gently. The generous glass on the pendants of the Lancaster Collection were designed with the intent to reflect all the small moments shared around a kitchen. This collection is sure to be remarkable in any space.











WV361101

Dimensions: 4-1/8" W x 20-1/4" H

Extension: 7-1/4" Height from center: 13-3/8"


Lamping: 1 x 60W, E26

Canopy Dimensions: 4-1/8" W x 9-7/8" H x 7/8" E

Finish Options:

Matte Black

WV361101PN



WV361102BB

WV361102

Dimensions: 4-1/4" W x 24" H Extension: 6"

Height from center: 13-3/8" **Lamping:** 2 x 60W, E26

Mounting Options: Horizontal or Vertical Canopy Dimensions: 5" D x 1/2" E





FM361102

Dimensions: 12-1/2" D x 8-7/8" H **Lamping:** 2 x 60W, E26

LP361155

Dimensions: 55" L x 15" W x 18" H **Lamping:** 3 x 100W, E26 Wire | Rod: 144" | 6 x 12" + 2 x 6"

Sloped Ceiling Adaptable: Yes; Up to 45°

Minimum Height: 25"

Canopy Dimensions: 4-1/2" D x 2-1/4" H x2



LP361155BB





PD361101BB

PD361104

Dimensions: 16" W x 23-3/8" H **Lamping:** 4 x 60W, E26 Wire | Rod: 144" | 3 x 12" + 1 x 6"

Sloped Ceiling Adaptable: Yes; Up to 45°

PD361104MB

Minimum Height: 32"

Canopy Dimensions: 4-1/2" D x 2-1/4" H

PD361101

Dimensions: 15" D x 14" H **Lamping:** 1 x 100W, E26 Wire | Rod: 144" | 3 x 12" + 1 x 6"

Sloped Ceiling Adaptable: Yes; Up to 45°

Minimum Height: 22"

Canopy Dimensions: 4-1/2" D x 2-1/4" H

Sutter

Every detail of the Sutter Collection by Charles Pavarini III is welldefined by timeless style. A gorgeous glass globe suspended in air by three vertical elements, this pendant is not just any vintageinspired globe. Each detail from the canopy to the hinges is detailed to fit the NYC inspiration of the Sutter Collection, making it a one-ofa-kind piece. Adorned in a luxe Vintage Brass finish.





PD351317

Dimensions: 38-3/4" H x 18-3/8" D **Lamping:** 3 x 60W, E26

Wire | Chain: 144" | 72"

Sloped Ceiling Adaptable: Yes; Chain Minimum Height: 42"

Canopy Dimensions: 5" D x 7/8" H



Finish Options:

VB Vintage Brass

PD351317VB



Peabody

A nod to the classics of New York City, the Peabody Collection by Charles Pavarini III takes the timeless into the new age. The classic candelabra-shaped sconces take on new life in Vintage Brass or Urban Bronze paired with mirrored elements on the candlestick and on the backplate. This collection melds together class and trend with the traditional frame, used in harmony with trendy mixed-metal elements.









Dimensions: 9" W x 14-7/8" H

Extension: 3-1/2"

Height from center: 12-5/8" **Lamping:** 2 x 60W, E12

Canopy Dimensions: 4-1/2" D x 1/2" E



Finish Options:

Vintage Brass with Polished Nickel Accents



WV351501

Dimensions: 4-1/2" W x 14-7/8" H Extension: 6-1/8"

Height from center: 12-5/8"

Lamping: 1 x 60W, E12
Canopy Dimensions: 4-1/2" D x 1/2" E



WV351501UB



WV351502UB

Parducci

Taking cues from parchment scrolls and the art of origami, the Parducci Collection brings classic art forms to a modern level. Featuring several bold finishes, forms, and sizes of sconce to choose from, the Parducci Collection takes wall lighting to a new level of luxury.





Finish Options:



UBLB Urban Bronze with Light Brass



VB Vintage Brass

WV319405

Dimensions: 5-1/2" W x 26-5/8" H

Extension: 4-1/4"

Height from center: 14-1/2"

Lamping: 2 x 40W, E12
Canopy Dimensions: 4-3/4" W x 4-3/4" H x 5/8" E



WV319202

Dimensions: 10-1/4" W x 15-1/8" H

Extension: 4-1/2" Height from center: 8-1/8" Lamping: 2 x 40W, E12

Canopy Dimensions: 4-3/4" W x 4-3/4" H x 5/8" E



WV319202VB



Kimpton

A perfect mix of masculine and feminine elements, the Kimpton Collection by Charles Pavarini III puts a twist on the traditional upscale sconce. Inspired by sconces seen in public spaces, such as classic libraries and museums, the Kimpton takes class and gives it a new spin. Available in both Gold Flake and Walnut finishes topped with Linen Shades, the design is customized from top to bottom, including customized backplates to match the style of the piece. Brutalism meets luxury with the angular shape of this glamourous fixture.





WV351101VBFG

Finish Options:

Vintage Brass and Gold Flake

Vintage Brass and Walnut

WV351101


Dimensions: 5" W x 17" H Extension: 6-3/8"

Height from center: 7-3/8"

Lamping: LED, 36W, 1440 Lumens Delivered Colour Temperature | CRI: 2700K | >90

Dimmable: Yes, ELV Dimmer

Canopy Dimensions: 4-1/2" D x 1-1/8" E



Kensington

Designed by Alan Peppin, the Kensington Collection takes textural cues from high-fashion jewellery. With unique textural steel elements and sleek Urban Bronze and Vintage Brass finishes, this collection is sure to be a statement in any design style.

Finish Options:







LP361240VB

PD361230

Dimensions: 30" D x 24-7/8" H Lamping: LED, 56W, 2520 Lumens Delivered Colour Temperature | CRI: 3000K | >90
Dimmable: Yes; ELV or TRIAC Dimmer Wire | Rod: 144" | 3 x 12" + 1 x 6" x 1 x 4" Sloped Ceiling Adaptable: Yes; Up to 45°

Minimum Height: 32"

Canopy Dimensions: 6-1/2" D x 2" H

LP361240

Dimensions: 40" L x 4" W x 5" H Lamping: LED, 62W, 2790 Lumens Delivered Colour Temperature | CRI: 3000K | >90 **Dimmable:** Yes; ELV Dimmer

Wire | Rod: 144" | 6 x 12" + 2 x 6" x 2 x 4"

Sloped Ceiling Adaptable: No Minimum Height: 10"

Canopy Dimensions: 30" L x 5-1/8" W x 1" H





WV361215UB

WV361215

Dimensions: 4-1/4" W x 15" H Extension: 3-1/2"

Height from center: 17-1/2"

Lamping: LED, 18W, 360 Lumens Delivered Colour Temperature | CRI: 3000K | >90

Dimmable: Yes; ELV Dimmer

Mounting Options: Horizontal or Vertical Canopy Dimensions: 4-1/4" W x 15" H x 1" E

WV361230

Dimensions: 30" W x 6-1/2" H Extension: 5-1/8" Height from center: 15"

Lamping: LED, 36W, 1440 Lumens Delivered

Colour Temperature | CRI: 3000K | >90

Dimmable: Yes; ELV Dimmer

Mounting Options: Horizontal or Vertical Canopy Dimensions: 6-1/2" D x 1-1/2" E



TL361216UB



WV361230VB

TL361216

Dimensions: 12" D x 16-1/8" H **Shade:** 12" T x 12" B x 4-1/8" H **Lamping:** 2 x 60W, E26 Switch: Chain Pull Off/On Base Dimensions: 5-5/8" D x 1" H





FM361212VB



SF361212UB

FM361212

Dimensions: 12" D x 4-1/2" H **Lamping:** 2 x 60W, E26

SF361212

Dimensions: 12" D x 10-1/4" H **Lamping:** 2 x 60W, E26 Canopy Dimensions: 4-1/2" D x 1" H

76 | aloralighting.com aloralighting.com | 77

Douglas

Taking the traditional lantern to a contemporary level, the Douglas Collection by Charles Pavarini III is an instant classic. Clean lines and defined details throughout the frame of the Douglas Collection make this piece timeless and universal throughout design styles. Inspired by the Craftsman look, the Douglas Collection turns any space into a cozy retreat.







PD351018UB

FM351004

Dimensions: 18" L x 18" W x 10-1/8" H **Lamping:** 4 x 60W, E26

PD351018

Dimensions: 12-3/4" L x 12-3/4" W x 26-1/4" H

Lamping: 5 x 60W, E26 Wire | Chain: 144" | 72"

Sloped Ceiling Adaptable: Yes; Chain

Finish Options:

VB Vintage Brass

Minimum Height: 32"

Canopy Dimensions: 5-1/8" D x 1-1/8" H



FM351004VB



FLUTE

The Flute is a true celebration of style. A series of ribbed-glass shades form a linear or circular colonnade held by a delicately curved base. The Flute Collection is offered in Polished Nickel, Urban Bronze, and Vintage Brass finishes.

WV316001

Dimensions: 5-3/8" W x 20-5/8" H **Extension:** 7"

WV316001UBCR

Height from center: 18-1/8" **Lamping:** 1 x 60W, E26

Canopy Dimensions: 5-3/8" W x 5-3/8" H x 1" E

Finish Options:

PNCR Polished Nickel with Clear Ribbed Glass



Urban Bronze with Clear Ribbed Glass



Vintage Brass with Clear Ribbed Glass



WV316002VBCR

WV316002

Dimensions: 13-7/8" W x 20-7/8" H **Extension:** 5-3/8"

Height from center: 18-1/8"

Lamping: 2 x 60W, E26 Canopy Dimensions: 5-3/8" W x 5-3/8" H x 1" E







LP316008PNCR

LP316008

Dimensions: 35-1/4" L x 14" W x 19" H
Lamping: 8 x 60W, E26
Wire | Rod: 144" | 6 x 12" + 2 x 6" + 2 x 4"
Sloped Ceiling Adaptable: Up to 45°
Minimum Height: 22-1/2"
Canopy Dimensions: 15-3/4" L x 5" W x 1-1/4" H







LP316012UBCR

LP316012

Dimensions: 56-1/8" L x 15-7/8" W x 19-3/8" H Lamping: 12 x 60W, E26 Wire | Rod: 144" | 6 x 12" + 2 x 6" + 2 x 4" Sloped Ceiling Adaptable: Up to 45° Minimum Height: 22-3/8" Canopy Dimensions: 45-1/4" L x 5-1/8" W x 1" H

LP316014

Dimensions: 66-1/4" L x 15-7/8" W x 19-3/8" H Lamping: 14 x 60W, E26 Wire | Rod: 144" | 6 x 12" + 2 x 6" + 2 x 4" Sloped Ceiling Adaptable: Up to 45° Minimum Height: 22-3/8" Canopy Dimensions: 46-3/8" L x 5-1/8" W x 1" H



LP316014VBCR



CH316008VBCR

Dimensions: 14-3/4" W x 20" H

Lamping: 4 x 60W, E26 Wire | Rod: 144" | 3 x 12" + 1 x 6" + 1 x 4" Sloped Ceiling Adaptable: Up to 45°

Minimum Height: 23"

Canopy Dimensions: 5-1/8" D x 3/4" H

CH316708

Dimensions: 18-7/8" H x 34-1/8" D **Lamping:** 8 x 60W, E26 **Wire | Rod:** 144" | 3 x 12" + 1 x 6" + 1 x 4" Sloped Ceiling Adaptable: Up to 45°

Minimum Height: 23"

Canopy Dimensions: 8" D x 1-7/8" H

CH316008

Dimensions: 18-7/8" H x 48" D **Lamping:** 8 x 60W, E26 **Wire | Rod:** 144" | 12 x 12" + 4 x 6" + 4 x 4" Sloped Ceiling Adaptable: Up to 45°

Minimum Height: 22-1/2"

Canopy Dimensions: 8" D x 3-3/4" H







CH316012PNCR



CH316016UBCR

Dimensions: 18-7/8" H x 60" D

Lamping: 12 x 60W, E26
Wire | Rod: 144" | 12 x 12" + 4 x 6" + 4 x 4"
Sloped Ceiling Adaptable: Up to 45°
Minimum Height: 22-1/2"
Canopy Dimensions: 8" D x 3-3/4" H

CH316016

Dimensions: 18-7/8" H x 72" D

Lamping: 16 x 60W, E26
Wire | Rod: 144" | 12 x 12" + 4 x 6" + 4 x 4"
Sloped Ceiling Adaptable: Up to 45°
Minimum Height: 22-1/2"
Canopy Dimensions: 8" D x 3-3/4" H

SALITA

The Salita Collection features a succession of crystal shades held in a formal linear or circular arrangement. Clear shades provide a modern aesthetic; a ribbed texture adds a classical and timeless appeal. The Salita Collection is offered in Polished Nickel, Urban Bronze, or Vintage Brass finishes.

Finish Options:



Shade:



UB Urban Bronze

Vintage Brass



RC Ribbed Crystal





Wire | Rod: 144" | 72" Minimum Height: 45"

Canopy Dimensions: 5-1/8" D x 1-3/8" H






CH314308PNRC

CH314308

Dimensions: 41-1/4" H x 46" D Lamping: 8 x 60W, E12 Wire | Rod: 144" | 72"

Minimum Height: 44-3/8" Canopy Dimensions: 5-1/8" D x 1-1/8" H









CH314312UBRC



LP314308

Dimensions: 35" L x 9-3/8" W x 12-7/8" H

Lamping: 8 x 60W, E12
Wire | Rod: 144" | 6 x 12" + 2 x 6" + 2 x 4"
Sloped Ceiling Adaptable: Up to 45°
Minimum Height: 32"

Canopy Dimensions: 24-3/8" L x 5-1/8 W" x 1" H



LP314308PNCC



LP314312

Dimensions: 55-1/2" L x 9-3/8" W x 16-7/8" H

Lamping: 12 x 60W, E12
Wire | Rod: 144" | 6 x 12" + 2 x 6" + 1 x 4"
Sloped Ceiling Adaptable: Up to 45°
Minimum Height: 30-3/8"
Canopy Dimensions: 45-1/4" L x 5-1/8" W x 1" H

LP314312UBCC

LP314314

Dimensions: 66-1/8" L x 9-3/8" W x 16-7/8" H Lamping: 14 x 60W, E12
Wire | Rod: 144" | 6 x 12" + 2 x 6" + 1 x 4"
Sloped Ceiling Adaptable: Up to 45°
Minimum Height: 30-3/8"

Canopy Dimensions: 45-1/4" L x 5-1/8" W x 1" H





LP314366

Dimensions: 55-1/2" L x 15-5/8" W x 16-7/8" H Lamping: 12 x 60W, E12
Wire | Rod: 144" | 6 x 12" + 2 x 6" + 1 x 4"
Sloped Ceiling Adaptable: Up to 45°
Minimum Height: 30-3/8"
Canopy Dimensions: 45-1/4" L x 5-1/8" W x 1" H

LP314377

LP314366PNRC

Dimensions: 66-1/8" L x 15-5/8" W x 16-7/8" H Lamping: 14 x 60W, E12
Wire | Rod: 144" | 6 x 12" + 2 x 6" + 1 x 4"
Sloped Ceiling Adaptable: Up to 45°
Minimum Height: 30-3/8"
Canopy Dimensions: 45-1/4" L x 5-1/8" W x 1" H





PD314301UBRC

PD314301

Dimensions: 3-7/8" H x 3-1/8" D

Lamping: 1 x 60W, E12

Wire | Rod: 144" | 3 x 12 " + 1 x 6 " + 1 x 4" Sloped Ceiling Adaptable: Up to 45° Minimum Height: 9"

Canopy Dimensions: 5-1/8" D x 7/8" H









Dimensions: 5-1/8" W x 20-1/4" H

Extension: 5-7/8"

Height from center: 16-5/8"
Lamping: 1 x 60W, E12
Canopy Dimensions: 5-1/8" D x 3/4" E



WV314301PNRC



WV314302

Dimensions: 9-1/2" W x 20-1/4" H **Extension:** 5-7/8" Height from center: 16-5/8" Lamping: 2 x 60W, E12 Canopy Dimensions: 5-1/8" D x 3/4" E

LATTICE

The classic lantern with a modernized flair. The Lattice Collection combines a structured outer frame with criss-crossed bands to create an alluring design. Constructed using 100% solid Brass materials and offered in Urban Bronze, Polished Chrome, and Vintage Brass.







WV309602VB

PD309616

Dimensions: 16-1/2"W x 21-1/8"H Lamping: 4 x 60W, E26 Wire | Chain: 144" | 72" Minimum Height: 28"

Canopy Dimensions: 4-3/4" D x 1" H

Finish Options:



Vintage Brass



PC Polished Chrome

WV309602

Dimensions: 11-5/8" W x 10" H **Extension:** 6-3/8" Height from center: 5" Lamping: 2 x 60W, E26



PD309616PC





MANOR

A distinguished and stately collection that will add an exquisite touch to your space. With old English estates as the inspiration. the solid architectural lines of the Manor Collection are paired with thoughtful finishing details and 100% solid brass materials. Offered in our Urban Bronze, Polished Chrome, and Vintage Brass finishes.





Finish Options:







Vintage Brass



PC Polished Chrome







PD312224VB

PD312212

Dimensions: 12" W x 19-3/8" H Lamping: 4 x 60W, E12 Wire | Chain: 144" | 72" Minimum Height: 24"

PD312212PC

Canopy Dimensions: 4-3/4" D x 1" H

PD312217

Dimensions: 16-1/2" W x 26-1/2" H **Lamping:** 4 x 60W, E12 Wire | Chain: 144" | 72" Minimum Height: 30"

Canopy Dimensions: 4-3/4" D x 1" H

PD312224

Dimensions: 24" W x 38-1/2" H Lamping: 8 x 60W, E12 Wire | Chain: 144" | 72" Minimum Height: 42"

Canopy Dimensions: 4-3/4" D x 1" H



WV312202

Dimensions: 12" W x 13-3/4" H **Extension:** 6-3/4" Height from center: 8-3/4" Lamping: 2 x 60W, E12



WV312202PC



SF312204VB

SF312204

Dimensions: 16-5/8" W x 15-1/8" H

Lamping: 4 x 60W, E12 Canopy Dimensions: 4-3/4" D x 1 1/4" H

HARMONY

Various elements working in perfect balance is exactly what Harmony is. A Water or Opal glass globe is suspended within our lavish Natural Brass or Matte Black frame, all held by contrasting black arms, creating a classic and serene fixture.





Finish Options:





NB Natural Brass

Glass Options:





Water Glass

PD306414

Dimensions: 27-1/2" H x 13-1/2" D Lamping: 3 x 40W, E26 Wire | Rod: 144" | 3 x 12" + 1 x 6" Sloped Ceiling Adaptable: Up to 45°

Minimum Height: 36"

Canopy Dimensions: 5-7/8" D x 3/4" H



PD306414MBWC



PD306418NBOP



REVOLVE

Evoking the elegance of antique candle-holders, Revolve has clear glass tubes accented with metal rings, gathered around a striking chandelier body. Available in our Polished Nickel, Urban Bronze and Natural Brass finishes, also available as a series of coordinating vanity and wall sconces.

Finish Options:

Polished Nickel with Clear Glass



UBCG Urban Bronze with Clear Glass



NBCG

Natural Brass with Clear Glass



WV309001NBCG



WV309002PNCG



WV309022NBCG



WV309033PNCG



WV309044UBCG

WV309001

Dimensions: 4-3/4" W x 8-5/8" H Extension: 4" Height from center: 6-5/8" Lamping: 1 x 60W, E12 Canopy Dimensions: 4-3/4" D x 3/4" E Mounting Options: Down or Up ADA Compliant $\binom{8}{4}$

WV309002

Dimensions: 4-3/4" W x 12-5/8" H
Extension: 4"
Height from center: 6-5/8"
Lamping: 2 x 60W, E12
Canopy Dimensions: 4-3/4" D x 3/4" E
Mounting Options: Vertical or Horizontal
ADA Compliant

WV309022

Dimensions: 10-3/8" W x 8-5/8" H

Extension: 4"

Height from center: 6-5/8"

Lamping: 2 x 60W, E12

Canopy Dimensions: 4-3/4" D x 3/4" E

Mounting Options: Down or Up

ADA Compliant

WV309033

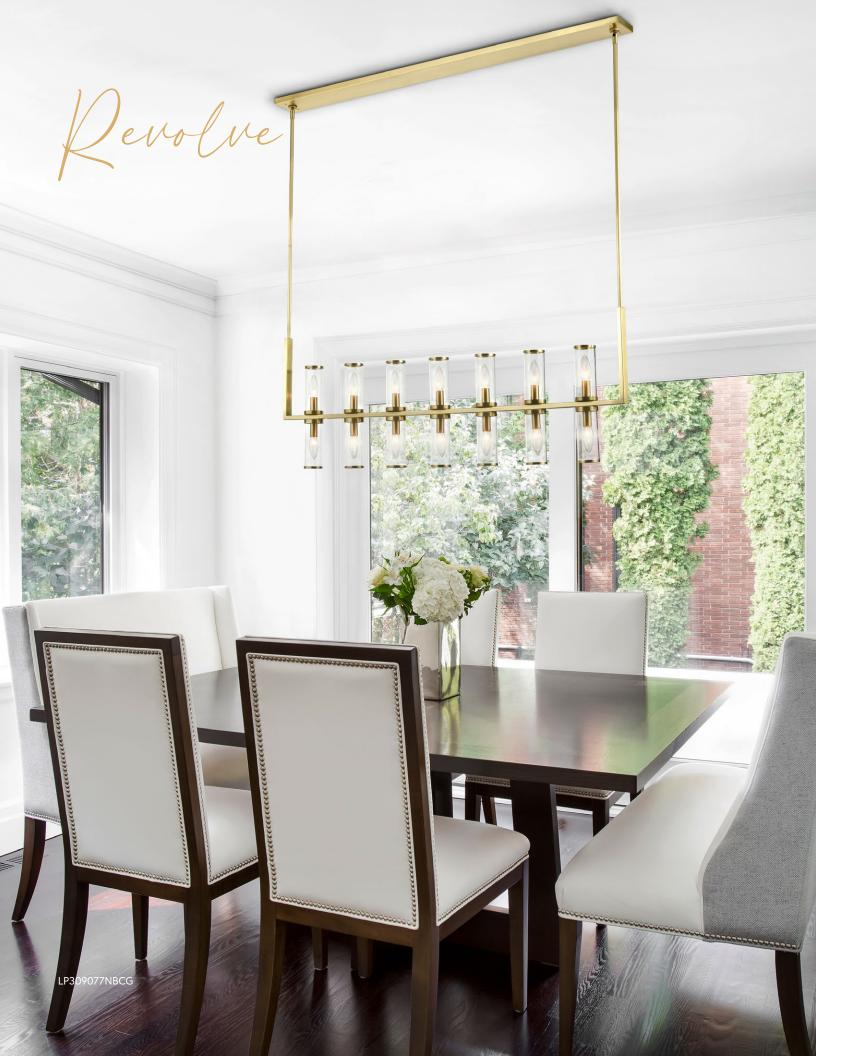
Dimensions: 17-5/8" W x 8-5/8" H
Extension: 4"
Height from center: 6-5/8"
Lamping: 3 x 60W, E12
Canopy Dimensions: 4-3/4" D x 3/4" E
Mounting Options: Down or Up
ADA Compliant


WV309044

Dimensions: 25-1/4" W x 8-5/8" H Extension: 4" Height from center: 6-5/8" Lamping: $4 \times 60W$, E12 Canopy Dimensions: 4-3/4" D x 3/4" E Mounting Options: Down or Up ADA Compliant

110 | aloralighting.com | 111







LP309007

Dimensions: 47-1/4" L x 4-3/8" W x 10-1/2" H Lamping: 7 x 60W, E12
Wire | Rod: 144" | 6 x 12" + 2 x 6"
Sloped Ceiling Adaptable: Up to 45°
Minimum Height: 19"

Canopy Dimensions: 49-1/4" L x 4-3/8" W x 7/8" H

LP309007PNCG

LP309077

Dimensions: 47-1/4" L x 4-3/8" W x 16-3/8" H Lamping: 14 x 60W, E12 Wire | Rod: 144" | 6 x 12" + 2 x 6" Sloped Ceiling Adaptable: Up to 45°

Minimum Height: 25"

Canopy Dimensions: 49-1/4" L x 4-3/8" W x 7/8" H



LP309077UBCG

Dimensions: 6-5/8" H x 17-3/8" D Lamping: 6 x 60W, E12 Wire | Rod: 144" | 3 x 12" + 1 x 6" Sloped Ceiling Adaptable: Up to 45° Minimum Height: 15–5/8" Canopy Dimensions: 4–3/4" D x 7/8" H



CH309006UBCG



CH309012PNCG







CH309018PNCG



CH309021UBCG



Dimensions: 12-5/8" H x 17-3/8" D Lamping: 12 x 60W, E12
Wire | Rod: 144" | 3 x 12" + 1 x 6"
Sloped Ceiling Adaptable: Up to 45°
Minimum Height: 21-5/8"
Canopy Dimensions: 4-3/4" D x 7/8" H



CH309066NBCG

CH309024

Dimensions: 12-5/8" H x 32-5/8" D Lamping: 24 x 60W, E12
Wire | Rod: 144" | 3 x 12" + 1 x 6"
Sloped Ceiling Adaptable: Up to 45°
Minimum Height: 21-5/8"
Canopy Dimensions: 4-3/4" D x 7/8" H



CH309024PNCG





Dimensions: 12-5/8" H x 47-3/8" D Lamping: 36 x 25W, E12
Wire | Rod: 144" | 3 x 12" + 1 x 6"
Sloped Ceiling Adaptable: Up to 45°
Minimum Height: 21-5/8"
Canopy Dimensions: 5-1/2" D x 7/8" H



CH309036NBCG



CH309042PNCG

REVOLVE II

Revolve II inherits the classic and elegant details of our Revolve Collection, paired with a modern adaptation. Dramatic oversized clear glass shades gather against an impressive fixture body, resulting in a truly note-worthy design. Offered in three stunning finishes of Natural Brass, Polished Nickel and Urban Bronze.

Finish Options:

Polished Nickel with Clear Glass



Urban Bronze with Clear Glass



Natural Brass with Clear Glass



WV311601UBCG

WV311601

Dimensions: 5-5/8" D x 16-3/4" H **Extension:** 7-1/8" Height from center: 14-5/8" **Lamping:** 1 x 60W, E26

Mounting Options: Up or Down Canopy Dimensions: 4-3/4" D x 7/8" H



WV311602PNCG

WV311602

Dimensions: 5-5/8" D x 28-5/8" H

Extension: 7-1/8"

Height from center: 14-1/4" **Lamping:** 2 x 60W, E26

Mounting Options: Horizontal or Vertical Canopy Dimensions: 4-3/4" D x 7/8" H





CH311633PNCG

Dimensions: 28-5/8" H X 18-1/2" D **Lamping:** 6 x 60W, E26 Wire | Rod: 144" | 3 x 12" + 1 x 6" Sloped Ceiling Adaptable: Up to 45° Minimum Height: 47"

Canopy Dimensions: 4-3/4" D x 7/8" H

Dimensions: 28-5/8" H X 21" D

Lamping: 10 x 60W, E26 Wire | Rod: 144" | 3 x 12" + 1 x 6" Sloped Ceiling Adaptable: Up to 45° Minimum Height: 47"

Canopy Dimensions: 4-3/4" D x 7/8" H







CARLISLE

The Carlisle Collection radiates a composed elegance through vertical crystal panels, creating a soft cascade of light. Available as a chandelier or sconce, the Carlisle Collection is offered in Polished Nickel, Urban Bronze, or Vintage Brass finishes.

Finish Options:

Polished Nickel



UB Urban Bronze



VB Vintage Brass



WV314802UB

WV314804

Extension: 7-3/8"

Dimensions: 12-3/4" W x 37-1/4" H

Lamping: 4 x 60W, E12
Canopy Dimensions: 12-3/4" W x 27-3/4" H

Height from center: 18-5/8"

WV314802

Dimensions: 12-3/4" W x 15-3/4" H Extension: 7-3/8"

Height from center: 7-7/8"

Lamping: 2 x 60W, E12 Canopy Dimensions: 11" W x 12-5/8" H



WV314804VB







CH314808PN

Dimensions: 15-3/4" H x 36-3/4" D Lamping: 12 x 60W, E12 Wire | Rod: 144" | 9 x 12" + 3 x 6" + 3 x 4"

Minimum Height: 30-5/8"

Canopy Dimensions: 8-5/8" D x 1-3/8" H



CH314808

Lamping: 8 x 60W, E12

Dimensions: 15-3/4" H x 22-1/2" D

Wire | Rod: 144" | 9 x 12" + 3 x 6" + 3 x 4" Minimum Height: 27-5/8" Canopy Dimensions: 8-5/8" D x 1-3/8" H

CH314812UB

Parlisle



CH314820VB

CH314820

Dimensions: 23-7/8" H x 36-3/4" D

Lamping: 20 x 60W, E12 Wire | Rod: 144" | 9 x 12" + 3 x 6" + 3 x 4" Minimum Height: 35-5/8"

Canopy Dimensions: 8-5/8" D x 1-3/8" H

132 | aloralighting.com aloralighting.com | 133

CALISTA

Calista, meaning the most beautiful one, is a collection of table lamps that feature a gently tapered solid crystal base, subtle metal accents and an elegant White Silk Shade. Offered in our Polished Nickel, Urban Bronze, and Vintage Brass finishes.



TL315229VBWS





TL315229UBWS

Finish Options:



Polished Nickel with White Silk Shade



Urban Bronze with White Silk Shade



VBWS Vintage Brass with White Silk Shade



TL315229PNWS

TL315229

Dimensions: 15-3/4" W x 28-1/2" H

Shade Dimensions: 13-3/8" T x 15-3/4" B x 12-1/4" H

Lamping: 1 x 100W, E26 Switch: Full-Range Dimmer





ALTERO

Architecturally inspired Altero features dramatic right angles and an exposed bulb, creating a structured look. Offered in a variety of finishes including stunning Polished Chrome, neutral Vintage Brass and Urban Bronze, whose warm undertones add an inviting touch of modern elegance.









Finish Options:

Polished Chrome

Urban Bronze

Vintage Brass


WV307523PC

WV307514

Dimensions: 4-1/2" W x 14" H **Extension:** 3-1/2" Height from center: 9-7/8" **Lamping:** 1 x 60W, E26 **Canopy Dimensions:** 4-1/2" H x 4-1/2" W x 5/8" E ADA Compliant

WV307523

Dimensions: 4-1/2" W x 23" H **Extension:** 3-1/2" Height from center: 11-1/2" **Lamping:** 2 x 60W, E26 **Canopy Dimensions:** 4-1/2" H x 4-1/2" W x 5/8" E ADA Compliant





WV307529UB

WV307529

Dimensions: 4-1/2" W X 29-1/8" H
Extension: 3-1/2"
Height from center: 14-5/8"
Lamping: 2 x 60W, E26
Canopy Dimensions: 4-1/2" H x 4-1/2" W x 5/8" E
ADA Compliant



AMOR Finish Options: Natural Brass with Opal Glass Fall in love with the simplicity and romance of Amor, the delicate glow of which will instantly create a romantic atmosphere. Available in our Natural Brass finish, with an opaque tube that softly diffuses the light, it has an atmospheric and calming effect. FEATURING SOLID BRASS MATERIAL VOLID BRASS PD309119NBOP PD309130NBOP

PD309119

Dimensions: 19-5/8" D x 21-1/2" H **Lamping:** 1 x 60W, E26 Wire | Rod: 144" | 3 x 12" + 1 x 6" Sloped Ceiling Adaptable: Up to 45° Minimum Height: 30-1/2" Canopy Dimensions: 4-3/4" D x 3/4" H

PD309125

PD309125NBOP

Dimensions: 25-5/8" D x 27-3/8" H **Lamping:** 1 x 60W, E26 Wire | Rod: 144" | 3 x 12" + 1 x 6" Sloped Ceiling Adaptable: Up to 45° Minimum Height: 36-1/2"

Canopy Dimensions: 4-3/4" D x 3/4" H

PD309130

Dimensions: 30-3/4" D x 32-1/2" H **Lamping:** 1 x 60W, E26 Wire | Rod: 144" | 3 x 12" + 1 x 6" Sloped Ceiling Adaptable: Up to 45° Minimum Height: 41-1/2" Canopy Dimensions: 4-3/4" D x 3/4" H



CALOR

Elegant and softly tapered linen drum shades add a stylish and classic statement to any interior. The Calor collection exhibits a luminous gold interior combined with 100% linen exterior - offered in soft neutral tones of White, Black and Gray. Available in 2 sizes and offered in both Vintage Brass and Urban Bronze finishes.

Finish Options:





Black Linen with Gold Parchment





Gray Linen with Gold Parchment



White Linen with Gold Parchment





Dimensions: 24-7/8" H x 25-1/2" D **Lamping:** 3 x 60W, E26 Wire | Rod: 144" | 3 x 12" + 1 x 6" Sloped Ceiling Adaptable: Up to 45° Minimum Height: 32" Canopy Dimensions: 4-3/4" D X 7/8" H





PD311030

Dimensions: 30" H x 30" D Lamping: 3 x 60W, E26
Wire | Rod: 144" | 3 x 12" + 1 x 6"
Sloped Ceiling Adaptable: Up to 45° Minimum Height: 37-1/4"

Canopy Dimensions: 4-3/4" D X 7/8" H



PD311030UBBG



CAPSULA

A geometric cylinder with closed rounded ends, composed of our stunning Water Glass. From casual to vibrant chic interiors, the elegant Capsula collection and its utilitarian design will work in any space. Available in Polished Nickel, Urban Bronze and Vintage Brass finishes.



PD310603VBWC

Finish Options:

Polished Nickel with Water Glass



UBWC Urban Bronze with Water Glass



Vintage Brass with Water Glass



PD310603PNWC



PD310603UBWC

PD310603

Dimensions: 23" H x 7-7/8" D Lamping: 3 x 60W, E26
Wire | Chain: 144" | 72"
Minimum Height: 29-1/4"
Canopy Dimensions: 4-3/4" D X 7/8" H





COAST

Natural and airy, Coast offers a refreshing and relaxed vibe. Meticulous attention to detail can be seen throughout the fixture. Starting with clear glass vessels and solid brass materials to create a distinctive high-quality design. Offered in two beautiful finishes-Vintage Brass or Aged Nickel.

Finish Options:

ANCG Aged Nickel with Clear Glass



Vintage Brass with Clear Glass



PD304007ANCG

PD304003

Dimensions: 35" D x 41-3/8" H **Lamping:** 3 x 60W, E26 Wire | Rod: 144" | 3 x 12" + 1 x 6" Sloped Ceiling Adaptable: Up to 45° Minimum Height: 50-1/2"

Canopy Dimensions: 5-7/8" D x 3/4" H

PD304007

Dimensions: 43-3/4" D x 40-3/4" H **Lamping:** 7 x 60W, E26 Wire | Rod: 144" | 3 x 12" + 1 x 6" Sloped Ceiling Adaptable: Up to 45° Minimum Height: 48-3/4" Canopy Dimensions: 5-7/8" D x 3/4" H





Dimensions: 7-1/2" H x 8" D

Lamping: 1 x 60W, E26
Wire | Rod: 144" | 3 x 12" + 1 x 6"
Sloped Ceiling Adaptable: Up to 45°
Minimum Height: 16-1/2"
Canopy Dimensions: 4-3/4" D x 3/4" H



PD304008ANCG

PD304016

Dimensions: 13-7/8" H x 16" D
Lamping: 1 x 60W, E26
Wire | Rod: 144" | 3 x 12" + 1 x 6"
Sloped Ceiling Adaptable: Up to 45°
Minimum Height: 22-3/4"
Canopy Dimensions: 4-3/4" D x 3/4" H



PD304016VBCG



WV304001VBCG



WV304001ANCG

WV304001

Dimensions: 14" H x 8" D
Extension: 8-5/8"
Height from center: 2-3/8"
Lamping: 1 x 60W, E26
Canopy Dimensions: 4-3/4" D x 1" E





COAST PORTABLE

Natural and airy, our Coast table lamp offers a refreshing and relaxed vibe. Meticulous attention to detail can be seen throughout the fixture. Clear glass vessels, solid brass materials and 100% Natural Linen Shades to create a distinctive high-quality design. Offered in two beautiful finishes–Vintage Brass with Natural Linen or Aged Nickel with White Linen.







TL304023ANWL

Finish Options:



Aged Nickel with White Linen Shade



Vintage Brass with Natural Linen Shade




TL304023VBNL

TL304023

Dimensions: 22-1/2" H x 12" D Shade Dimensions: 11" T x 12" B x 10" H

Lamping: 1 x 100W, E26 Switch: Full-range dimmer

Base: 8" D



Opposites attract with this dynamic duo. A bold outer ring with a perforated inner ring and the result is a refined and simple striking piece. It comes in several finishes and accent combinations-Classic Black with Gold Shimmer and gold accents or Classic Black with Silver Shimmer and silver accents.

Finish Options:

Classic Black with Gold Shimmer



Classic Black with Silver Shimmer



PD302724CBGS

PD302732

Dimensions: 26-1/8" H x 31-1/2"" D Lamping: LED, 62W, 1631 Lumens Delivered Colour Temperature | CRI: 2700K | >90 **Dimmable:** Yes; ELV or TRIAC Dimmer Wire | Rod: 144" | 3 x 12" + 1 x 6" Sloped Ceiling Adaptable: Up to 45° Minimum Height: 29-7/8"

Canopy Dimensions: 7-1/8" D x 1-3/4" H



PD302732CBSS

GLACIA

Inspired by a winter wonderland, Glacia has shimmering rock crystal wands accented with frosted fragments, finished in contrasting Brushed Platinum with Polished Nickel accents.

Finish Options:



BPPN Brushed Platinum with Polished Nickel





WV303901BPPN

WV303901

Dimensions: 4-3/4" W x 16-3/8" H

Extension: 4-3/8"

Height from center: 3-1/2"
Lamping: LED, 4.8W, 384 Lumens Delivered Colour Temperature | CRI: 2700K | >90 **Dimmable:** Yes; ELV or TRIAC Dimmer

Canopy Dimensions: 4-3/4" W x 4-3/4" H x 1-1/8" E







PD303901BPPN



Dimensions: 20-3/8" H x 1-3/8" D Lamping: LED, 4.8W, 384 Lumens Delivered Colour Temperature | CRI: 2700K | >90 **Dimmable:** Yes; ELV or TRIAC Dimmer

Wire: 144"

Minimum Height: 23-5/8"

Canopy Dimensions: 4-3/4" D x 1-5/8" H



MP303903BPPN

MP303903

Dimensions: 19" H x 8-5/8" D Lamping: LED, 14.4W, 1152 Lumens Delivered Colour Temperature | CRI: 2700K | >90 Dimmable: Yes; ELV or TRIAC Dimmer Wire: 144"

Minimum Height: 22-1/2" **Canopy Dimensions:** 8-5/8" D x 1-5/8" H



MP303905BPPN

MP303905

Dimensions: 19" H x 9-7/8" D Lamping: LED, 24W, 1920 Lumens Delivered Colour Temperature | CRI: 2700K | >90 Dimmable: Yes; ELV or TRIAC Dimmer Wire: 144" Minimum Height: 22-1/2" Canopy Dimensions: 9-7/8" D x 1-5/8"



MP303909BPPN

MP303909

Dimensions: 19" H x 13-3/4" D Lamping: LED, 43.2W, 3456 Lumens Delivered Colour Temperature | CRI: 2700K | >90 Dimmable: Yes; ELV or TRIAC Dimmer

Wire: 144"

Minimum Height: 22-7/8"

Canopy Dimensions: 13-3/4" D x 1-5/8" H

162 | aloralighting.com aloralighting.com | 163

Globo is a statement in modernity-a simple metal band is wrapped around a glowing white orb that can be tilted in different directions to achieve your desired look. Offered in both Matte Black and Satin Gold finishes.





MP301003MB

Finish Options:





SG Satin Gold



MP301005SG

MP301003

Dimensions: 12-7/8" H x 16-1/4" D Lamping: LED, 32W 1600 Lumens Delivered Colour Temperature | CRI: 3000K | >90

Dimmable: Yes; ELV Dimmer

Wire: 144"

Minimum Height: 14-1/4"
Canopy Dimensions: 11-7/8" D x 1-7/8" H

MP301005

Dimensions: 12-7/8" H x 16-1/2" D

Lamping: LED, 52W, 2360 Lumens Delivered Colour Temperature | CRI: 3000K | >90

Dimmable: Yes; ELV Dimmer

Wire: 144"

Minimum Height: 21"

Canopy Dimensions: 13-7/8" D x 1-7/8" H



PD301001SG

Dimensions: 12-7/8" H x 7-1/4" D
Lamping: LED, 11W, 570 Lumens Delivered
Colour Temperature | CRI: 3000K | >90
Dimmable: Yes; ELV Dimmer
Wire: 144"
Minimum Height: 14-1/4"
Canopy Dimensions: 4-3/4" D x 2" H









LP301003SG

LP301003

Dimensions: 30-7/8" L x 6-3/8" W x 12-7/8" H Lamping: LED, 32W, 1690 Lumens Delivered
Colour Temperature | CRI: 3000K | >90
Dimmable: Yes; ELV Dimmer
Wire: 144"

Minimum Height: 14-1/4"

Canopy Dimensions: 27-5/8" L x 4-3/4" W x 1-3/8" H





WV301001MB

WV301001

Dimensions: 6-3/4" D x 3-1/2" H **Extension:** 3-1/2" Height from center: 3-1/4"

Lamping: LED, 8W, 560 Lumens

Colour Temperature | CRI: 3000K | >90

Mounting Options: Wall/Ceiling Dimmable: Yes

FM301001

Dimensions: 7-1/4" W x 9-1/8" H Extension: 9-1/8" Height from center: 3-5/8" H
Lamping: LED, 11W, 620 Lumens
Colour Temperature | CRI: 3000K | >90
Mounting Options: Wall/Ceiling
Dimmable: Yes

Canopy Dimensions: 4-3/4" D x 1-5/8" H



FM301001SG

HEXA

The Art Deco-inspired Hexa is a play on the traditional light fixture with a hexagonal twist. This classic yet contemporary design is available in our stunning Vintage Brass finish. The bare bulb adds to its nostalgic elegance.



PD307003VB

Finish Options:



PD307006VB

PD307003

Dimensions: 5-1/4" H x 9-3/8" D Lamping: 3 x 60W, E26 Wire | Rod: 144" | 3 x 12" + 1 x 6" Sloped Ceiling Adaptable: Up to 45° Minimum Height: 15" **Canopy Dimensions:** 4-3/4" D x 3/4" H

PD307006

Dimensions: 6-1/2" H x 9-3/8" D Lamping: 6 x 60W, E26 Wire | Rod: 144" | 3 x 12" + 1 x 6" **Sloped Ceiling Adaptable:** Up to 45° Minimum Height: 15"
Canopy Dimensions: 4-3/4" D x 3/4" H







WV307001

Dimensions: 4-3/4" W x 6-3/8" H

Extension: 4-3/8"

Height from center: 2-3/8"

Lamping: 1 x 60W, E26

Canopy Dimensions: 4-3/4" D x 3/4" E

Extension: 4-5/6"

Height from center: 2-3/8"

Lamping: 2 x 60W, E26

Canopy Dimensions: 4-3/4" D x 3/4" E

WV307002

Dimensions: 11-7/8" W x 6-3/8" H

Extension: 4-3/8"

WV307003

Dimensions: 16" W x 6-3/8" H
Extension: 4-3/8"
Height from center: 2-3/8"
Lamping: 3 x 60W, E26
Canopy Dimensions: 4-3/4" D x 3/4" E







PD307001VB

Dimensions: 2-3/8" H x 1-3/4" D Lamping: 1 x 60W, E26 Wire | Rod: 144" | 3 x 12" + 1 x 6" Sloped Ceiling Adaptable: Up to 45° Minimum Height: 11" Canopy Dimensions: 4-3/4" D x 3/4" H







FM307001VB

FM307001

Dimensions: 3-1/8" H x 4-3/4" D

Extension: 3-1/8

Height from Center: 2-3/8"
Lamping: 1 x 60W, E26
Canopy Dimensions: 4-3/4" D x 3/4" H
Mounting Options: Ceiling/Wall

WV307011

Dimensions: 4-3/4" W x 6-3/8" H **Extension:** 3-5/8"

Height from center: 2-1/2" H
Lamping: 2 x 60W, E26
Canopy Dimensions: 4-3/4" D x 3/4"H
Mounting Options: Horizontal/Vertical



FM307011VB

NECTO

Capturing the essence of modern geometry, Necto is an array of angles and shapes. A net-like exterior finished in Relic Gold encases an opal white globe. Classic Black accents help to complete this dramatic and stylish light fixture.

Finish Options:



CBRG Classic Black with Relic Gold

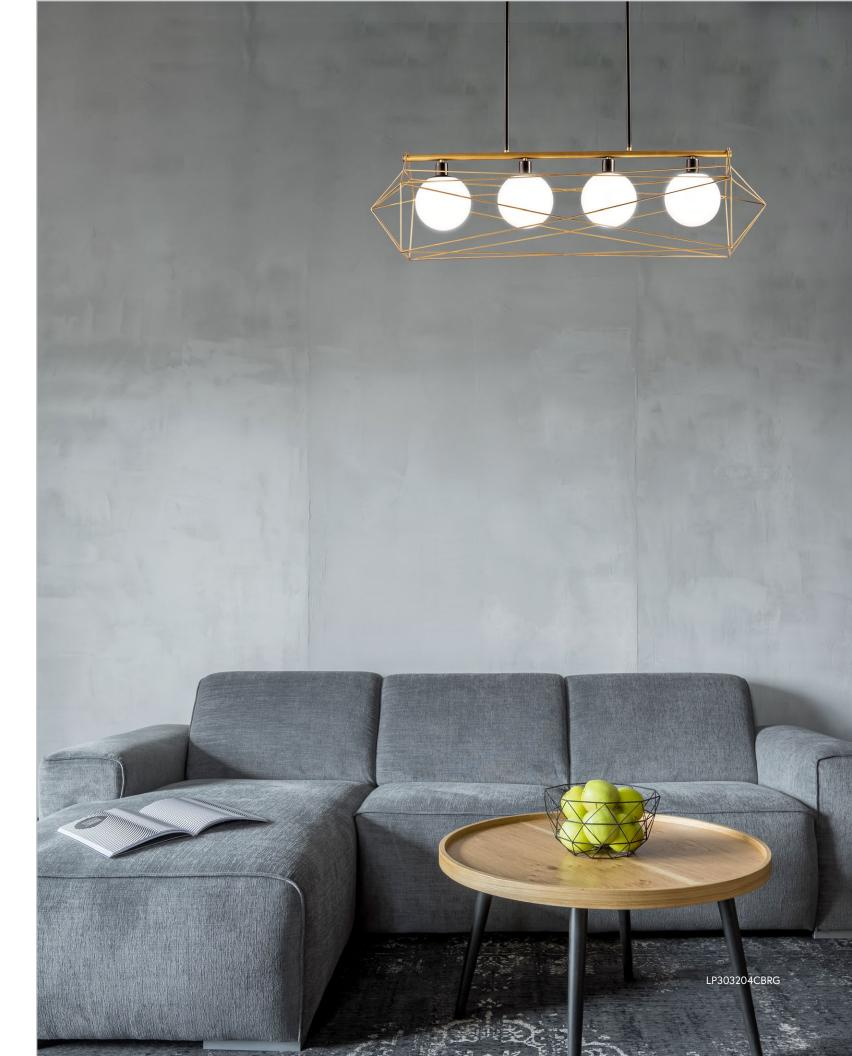


LP303204CBRG

LP303204

Dimensions: 41-7/8" L x 11-7/8" W x 11" H Lamping: 4 x 40W, E12 Wire | Rod: 144" | 3 x 12" + 1 x 6"

Sloped Ceiling Adaptable: Up to 45° Minimum Height: 13-5/8" Canopy Dimensions: 15" L x 4-3/4" W x 3/4" H







PD303201CBRG

Dimensions: 16-7/8" L x 11-7/8" W x 12" H
Lamping: 1 x 40W, E12
Wire | Rod: 144" | 3 x 12" + 1 x 6"
Sloped Ceiling Adaptable: Up to 45°
Minimum Height: 14-3/4"
Canopy Dimensions: 4-3/4" D x 3/4" H

FM303201

Dimensions: 16-1/2" L x 11-7/8" W x 10-1/2" H **Extension:** 10-1/2"

Lamping: 1 x 40W, E12

Mounting Options: Wall/Ceiling
Canopy Dimensions: 7-7/8" L x 7-1/8" W x 1" H



FM303201CBRG

FM303202

Dimensions: 24-1/4" L x 12-1/4" W x 10-1/2" H Extension: 10-1/2" Lamping: 2 x 40W, E12

Mounting Options: Wall/Ceiling
Canopy Dimensions: 15-3/4" L x 7-1/8" W x 1" H



FM303202CBRG



FM303204

Dimensions: 24-1/4" L x 20-1/2" W x 10-1/2" H

Extension: 10-1/2" Lamping: 4 x 40W, E12

Mounting Options: Wall/Ceiling

Canopy Dimensions: 15-3/4" L x 15-3/4" W x 1" H





Add a touch of luxury to any space with Rocco's impressively finished details from the canopy to the main fixture body leading to high-quality marble. Available in our Vintage Brass finish, with the options of Black or White Marble.



Finish Options:

Vintage Brass with Black Marble



Vintage Brass with White Marble





WV308001VBWM

WV308001

Dimensions: 8-3/4" H x 4-3/4" W Extension: 6-3/8" Height from center: 2-3/8" Lamping: 1 x 60W, E26 Canopy Dimensions: 4-3/4" D x 3/4" E



PD308001

Dimensions: 3-3/4" H x 3-1/2" D Lamping: 1 x 60W, E26 Wire | Rod: 144" | 3 x 12" + 1 x 6"

Slopped Ceiling Adaptable: Up to 45° Minimum Height: 12-1/2" Canopy Dimensions: 4-3/4" D x 3/4" H



PD308001VBBM



TAGLIATO

A mixture of finishes and design, Tagliato is a blended style of fixtures. Matte Black frames are accented with distinct details of Satin Gold, including a band around the opal globes and fixture joints. The look of the rotating globes and contrasting finishes is the perfect combination of modern and classic design.





Matte Black with Satin Gold





Dimensions: 41-3/8" L x 7-1/2" W x 31-3/4" H **Lamping:** LED, 42W, 1540 Lumens Delivered Colour Temperature | CRI: 3000K | >90 Dimmable: Yes; ELV Dimmer

Wire: 144"

Minimum Height: 33-3/8"

Canopy Dimensions: 41-3/8" L x 4-3/4" W x 1-5/8" H







CH302006MBSG



CH302008MBSG

CH302006

Dimensions: 36" D x 6-3/8" H
Lamping: LED, 60W, 3490 Lumens Delivered
Color Temperature | CRI: 3000K | >90
Dimmable: Yes; ELV Dimmer

Wire: 144"

Minimum Height: 7-5/8" Canopy Dimensions: 7-1/8" D x 1-3/8" H

CH302008

Dimensions: 43-5/8" D x 6-3/8" H
Lamping: LED, 82W, 4560 Lumens Delivered
Color Temperature | CRI: 3000K | >90
Dimmable: Yes; ELV Dimmer

Wire: 144"

Minimum Height: 8-1/4"
Canopy Dimensions: 7-7/8" D x 1-5/8" H





LP302005MBSG

LP302003

Dimensions: 32" L x 6-3/8" W x 15-3/4" H Lamping: LED, 30W, 1400 Lumens Delivered Colour Temperature | CRI: 3000K | >90 Dimmable: Yes; ELV Dimmer

Wire: 144"

Minimum Height: 17" Canopy Dimensions: 9-1/8" L x 4-3/4" W 1-1/2" H

LP302005

Dimensions: 42-1/2" L x 6-3/8" W x 15-3/4" H Lamping: LED, 42W, 2430 Lumens Delivered Colour Temperature | CRI: 3000K | >90 Dimmable: Yes; ELV Dimmer

Wire: 144"

Minimum Height: 17"
Canopy Dimensions: 12" L x 4-3/4" W x 1-1/2" H



PD302002MBSG



PD302003MBSG

Dimensions: 33-1/2" H x 13" W Lamping: LED, 21W, 1140 Lumens Delivered

Colour Temperature | CRI: 3000K | >90 Dimmable: Yes; ELV Dimmer

Wire: 144"

Minimum Height: 34-7/8"
Canopy Dimensions: 6-3/8" D x 1-1/2" H

PD302003

Dimensions: 42-1/2" H x 13" W

Lamping: LED, 31W, 1648 Lumens Delivered Colour Temperature | CRI: 3000K | >90

Dimmable: Yes; ELV Dimmer

Wire: 144"

Minimum Height: 44" Canopy Dimensions: 6-3/8" D x 1-1/2" H







WV302001MBSG



WV302003MBSG

WV302001

Dimensions: 6-3/8" W x 20" H x 10-1/4" E

Extension: 10-1/4"

Height from center: 16-3/8"

Lamping: LED, 11W, 600 Lumens Delivered
Colour Temperature | CRI: 3000K | >90
Dimmable: Yes; ELV Dimmer
Canopy Dimensions: 7-1/8" H x 4-3/4" W x 1-1/4" E

WV302003

Dimensions: 31-7/8" W x 6-3/8" H x 10-1/2" E

Extension: 10-1/2"

Height from center: 3-1/4"

Lamping: LED, 30W, 1480 Lumens Delivered

Colour Temperature | CRI: 3000K | >90

Dimmable: Yes; ELV Dimmer

Canopy Dimensions: 4-3/4" H x 6-3/4" W x 1-3/8" E

Mounting Options: Horizontal or Vertical

VALISE

Relive memories of past adventures without ever having to leave the comfort of your home. Valise is a unique fixture inspired by vintage luxury luggage. Premium vegan leather combines with LED lighting and a metal base for an unforgettable piece. Available in three finish options. Including Vintage Brass with Cognac or Tuxedo Leather and Aged Nickel with Tuxedo Leather.





Finish Options:

Aged Nickel with Tuxedo Leather



Vintage Brass with Cognac Leather



Vintage Brass with Tuxedo Leather



WV307919VBCL

WV307919

Dimensions: 19-5/8" W x 7-1/8" H

Extension: 4-3/8"

Height from center: 2-3/8"

Lamping: LED, 16W, 380 Lumens Delivered Colour Temperature | CRI: 2700K | >90

Dimmable: Yes; ELV Dimmer

Canopy Dimensions: 4-3/4" D x 3/4" E

WV307931

Dimensions: 31-1/2" W x 7-1/8" H

Extension: 4-3/8" Height from center: 2"

Lamping: LED, 35W, 690 Lumens Delivered



WV307931ANTL





Dimensions: 31-1/2" L x 2-3/8" W x 3-7/8" H Lamping: LED, 35W, 690 Lumens Delivered Colour Temperature | CRI: 2700K | >90

Dimmable: Yes; ELV Dimmer Wire | Rod: 144" | 3 x 12" + 1 x 6" Sloped Ceiling Adaptable: Up to 45°

Minimum Height: 12-3/4"

Canopy Dimensions: 4-3/4" D x 3/4" H

PD307960

Dimensions: 60" L x 5" W x 8-1/4" H Lamping: LED, 60W, 2100 Lumens Delivered Colour Temperature | CRI: 2700K | >90 **Dimmable:** Yes; ELV Dimmer **Wire | Rod:** 144" | 6 x 12" + 2 x 6" Sloped Ceiling Adaptable: Up to 45°

Minimum Height: 17-5/8"

Canopy Dimensions: 24-3/8" L x 5" W x 1" H



VALISE **PICTURE**

The Valise Picture collection is a series of picture lights who's attractive, yet functional design will enhance a variety of different art styles. Offered in three finish combinations including *Vintage* Brass with Cognac or Tuxedo Vegan leather as well as Antique Nickel with Tuxedo Vegan leather.







Finish Options:

Aged Nickel with Tuxedo Leather



Vintage Brass with Cognac Leather



Vintage Brass with Tuxedo Leather

\setminus		
	Frame Width	Light Fixture Width
	16" - 24"	12 inches = PL307912
	25" - 35"	19 inches = PL307919
	36"+	31 inches = PL307931
_		

- 180° Swivel at shade for light angle adjustment
- 180° Swivel at canopy for height of shade adjustment



PL307912VBCL

PL307912

Dimensions: 12" W x 1-5/8" H

Extension: 7-1/4"

Height from center: 2-3/8"

Lamping: LED, 12W, 500 Lumens Delivered Color Temperature | CRI: 2700K | >90

Dimmable: Yes; ELV Dimmer

Canopy Dimensions: 4-3/4" D x 7/8" E

PL307919

Dimensions: 19-3/4" W x 2-3/8" H

Extension: 7-1/2"

Height from center: 2-3/8"

Lamping: LED, 15W, 700 Lumens Delivered Color Temperature | CRI: 2700K | >90

Dimmable: Yes; ELV Dimmer

Canopy Dimensions: 10-5/8" W x 4-1/2" H x 7/8" E



PL307919VBTL

PL307931

Dimensions: 31-1/2" W x 2-3/8" H

Extension: 7-5/8"

Height from center: 2-3/8"

Lamping: LED, 28W, 900 Lumens Delivered Color Temperature | CRI: 2700K | >90

Dimmable: Yes; ELV Dimmer

Canopy Dimensions: 12-5/8" W x 4-1/2" H x 7/8" E





Velo's sculptural lines are inspired by draped fabric, giving it dramatic shape and presence. Finished in Matte Black that reveals luxurious Gold Foil interiors, its warm, sultry glow will lend an inviting hue in your space.

Finish Options:



Matte Black with Gold Foil



WV303005

Dimensions: 5-1/2" W x 24-7/8" H

Extension: 7-5/8" Height from center: 2-3/8"

Lamping: 1 x 40W, E12 Canopy Dimensions: 4-3/4" D x 1" E



PD303005

Dimensions: 5-1/2" W x 19-1/8" H **Lamping:** 1 x 40W, E12 **Wire:** 144"

Minimum Height: 22-1/8" H Canopy Dimensions: 4-3/4" D x 1" H



PD303007

Dimensions: 7-3/4" W x 26-3/4" H Lamping: 1 x 40W, E26 Wire: 144"

Minimum Height: 29-3/4" H Canopy Dimensions: 4-3/4" D x 1" H

PD303007MBGF









LP303044

Dimensions: 44-1/2" L x 5 -1/4" W x 19-1/8" H **Lamping:** 3 x 40W, E12 **Wire:** 144"

Minimum Height: 22-1/8" Canopy Dimensions: 42-1/8" L x 4-3/4" W x 1-1/4" H

LP303052

Dimensions: 51-3/4" L x 7-3/8" W x 26-3/4" H **Lamping:** 3 x 40W, E26 **Wire:** 144"


Minimum Height: 29-3/4" H Canopy Dimensions: 47-1/4" L x 4-3/4" W x 1-1/4" H



LP303052MBGF



MP303016MPGF



MP303022MBGF

MP303016

Dimensions: 19-1/8" H x 16-1/8" D **Lamping:** 3 x 40W, E12 **Wire:** 144"

Minimum Height: 22-1/8" H
Canopy Dimensions: 15" D x 1-1/4" H

MP303022

Dimensions: 26-3/4" H x 22-1/4" D Lamping: 3 x 40W, E26 Wire: 144"

Minimum Height: 29-3/4" H Canopy Dimensions: 18-7/8" D x 1-1/4" H



Index

CH302006	191	FM318012	31	MP303909	163	PD312212	105	TL316616	43	WV316601	42
CH302008	191	FM318020	31	MP316402	40	PD312217	105	TL321201	47	WV317510	25
CH309006	116	FM321201	47	MP316403	40	PD312224	105	TL361216	76	WV317801	27
CH309012	116	FM351004	78	MP316406	38	PD314301	98	WV301001	171	WV317802	25
CH309018	119	FM361001	59	MP321203	46	PD317002	52	WV302001	197	WV317924	27
CH309021	119	FM361102	64	MP321205	46	PD317005	52	WV302003	197	WV318010	32
CH309024	120	FM361212	77	MP321218	44	PD317120	54	WV303005	204	WV318712	32
CH309036	123	LP301003	169	PD301001	166	PD317122	54	WV303901	158	WV319201	70
CH309042	123	LP302003	193	PD302002	194	PD317129	54	WV304001	152	WV319202	70
CH309066	120	LP302004	188	PD302003	194	PD317704	22	WV307001	175	WV319405	70
CH311633	126	LP302005	193	PD302724	157	PD317904	22	WV307002	175	WV321101	37
CH311655	126	LP303044	207	PD302732	157	PD318012	28	WV307003	175	WV321201	47
CH314306	90	LP303052	207	PD303005	204	PD318020	28	WV307011	179	WV351101	72
CH314308	90	LP303204	180	PD303007	204	PD321104	37	WV307514	136	WV351501	68
CH314310	93	LP309007	115	PD303201	183	PD321105	36	WV307523	136	WV351502	68
CH314312	93	LP309077	115	PD303901	162	PD321132	34	WV307529	138	WV361001	61
CH314808	132	LP314308	95	PD304003	148	PD321201	46	WV307919	198	WV361002	61
CH314812	132	LP314312	95	PD304007	148	PD351018	78	WV307931	198	WV361101	62
CH314820	133	LP314314	95	PD304008	151	PD351317	66	WV308001	186	WV361102	62
CH316004	186	LP314366	96	PD304016	151	PD351401	50	WV309001	110	WV361215	76
CH316008	86	LP314377	96	PD306414	108	PD361006	58	WV309002	110	WV361230	76
CH316012	89	LP316008	82	PD306418	108	PD361012	58	WV309022	111		
CH316016	89	LP316012	85	PD307001	177	PD361014	56	WV309033	111		
CH316708	86	LP316014	85	PD307003	172	PD361018	56	WV309044	111		
CH321506	20	LP317448	19	PD307006	172	PD361101	65	WV309602	102		
CH321508	20	LP317460	19	PD307931	200	PD361104	65	WV312202	107		
CH351204	49	LP318041	30	PD307960	200	PD361230	74	WV314301	101		
FL316655	43	LP361155	64	PD308001	186	PL307912	202	WV314302	101		
FM301001	171	LP361240	74	PD309119	140	PL307919	202	WV314802	128		
FM303201	184	MP301003	165	PD309125	140	PL307931	202	WV314804	128		
FM303202	184	MP301005	165	PD309130	140	SF312204	107	WV316001	80		
FM303204	184	MP303016	208	PD309616	102	SF361001	59	WV316002	80		
FM307001	179	MP303022	208	PD310603	144	SF361212	77	WV316401	41		
FM317604	24	MP303903	162	PD311025	142	TL304023	155	WV316402	41		
FM317606	24	MP303905	163	PD311030	142	TL315229	134	WV316501	42		